Welcome to Calder Medical Library

Your Destination for Resources & Training





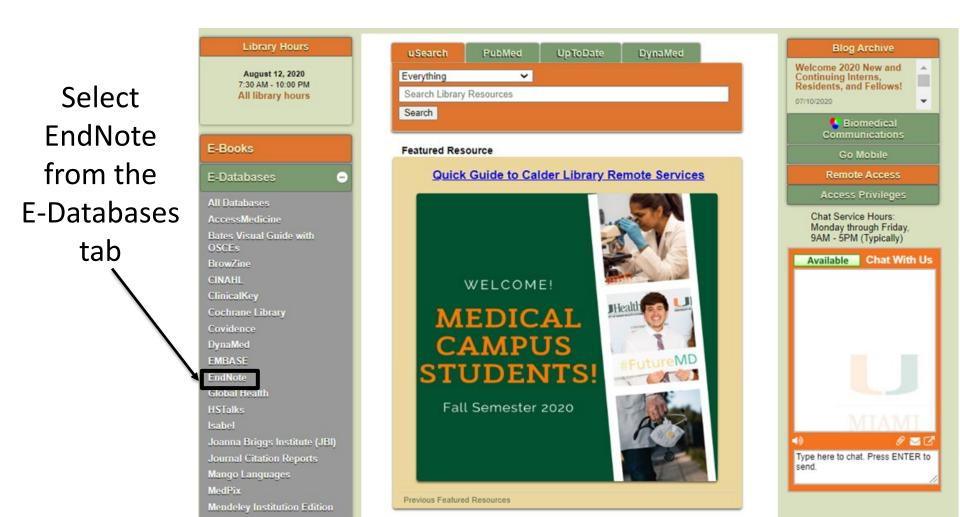
EndNote Desktop Version Download From UMIT





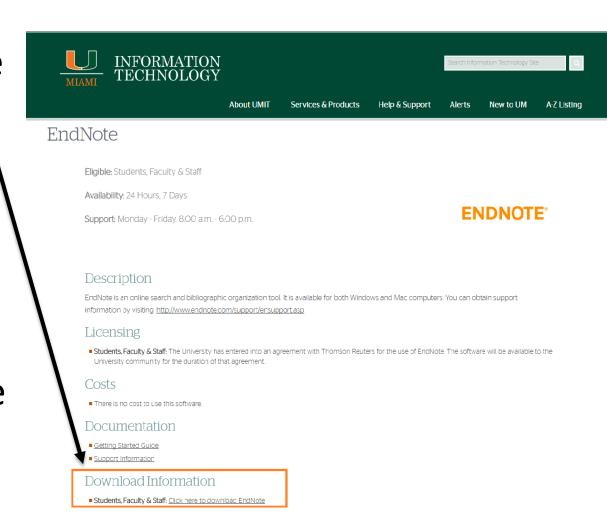
STEP 1:

Go to the Calder Library Website: calder.med.miami.edu



STEP 2: Click on the link at the bottom to download.

Goes directly to the UMIT Software site for EndNote.

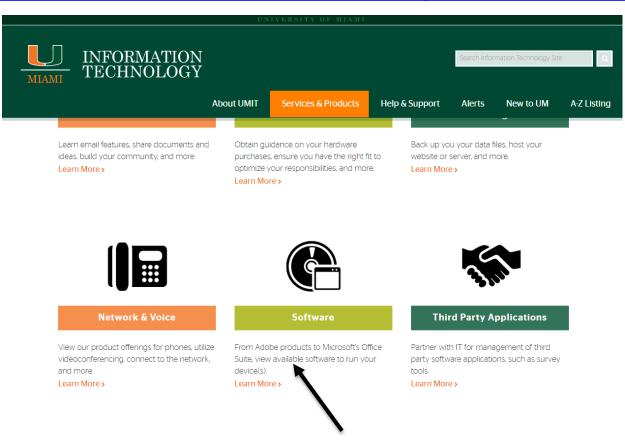


STEP 3: Log in using your Cane ID and password

INFORMATION MIAMI TECHNOLOGY				
Login User:				Log Ou
		UM Login		
	User Name:			
	Password:			
		Login Clear		

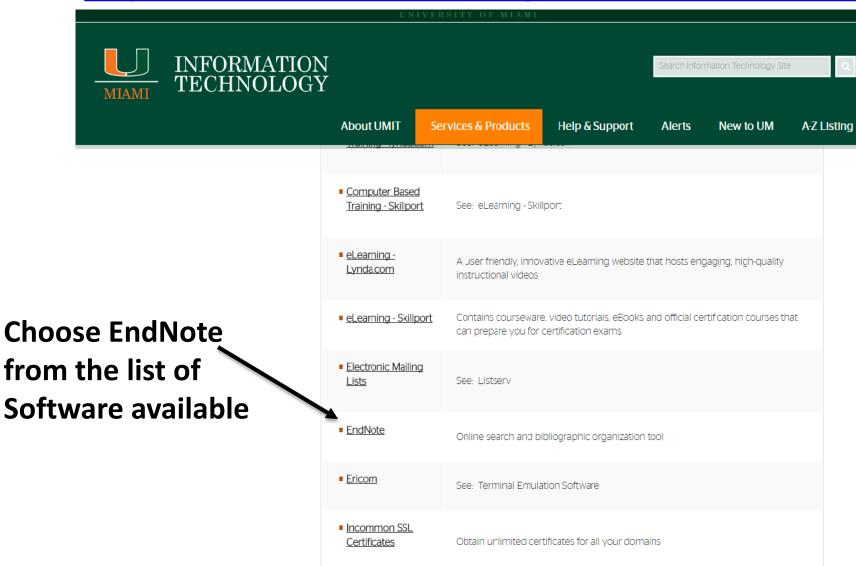
You can also find EndNote directly from the UMIT Website, from the Services & Products tab:

http://it.miami.edu/services-and-products/index.html



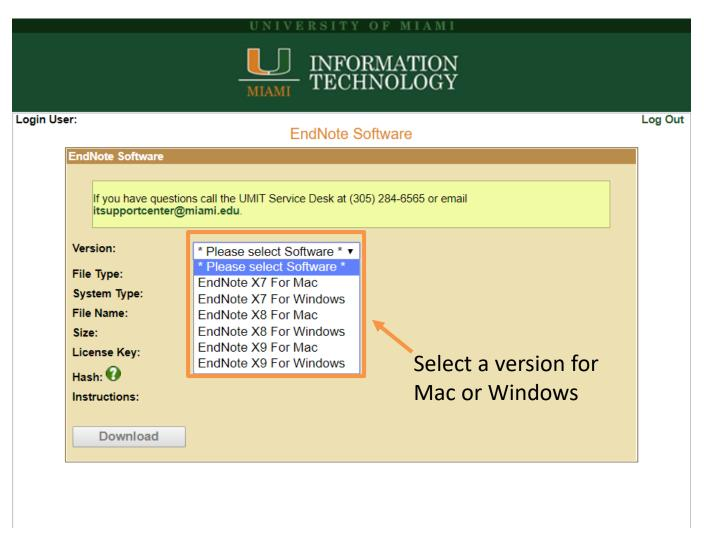
Click on the Software section

http://it.miami.edu/a-z-listing/endnote/index.html



STEP 4: Select an option for your computer (Mac or Windows).

Product Key will be listed once selection is made



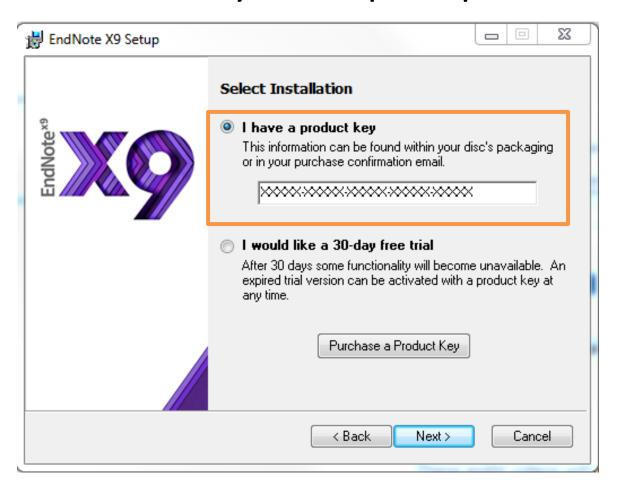
EndNote Software

EndNote Software				
If you have questions call the UMIT Service Desk at (305) 284-6565 or email itsupportcenter@miami.edu.				
Version:	E 10. () (0. E) (1. E)			
version.	EndNote X9 For Windows ▼			
File Type:	EXE			
System Type:	32/64 bit			
File Name:	ENX9Inst.exe			
Size:	101 MB			
License Key:	See Note (below)			
Hash: 🕡				
Instructions:	Not available			
Note:	Product Key: Number will be here Serial Number:			
Download	The Product Koy will be displayed			
	The Product Key will be displayed.			

Click Download to begin the process

While Downloading:

Enter Product Key when prompted



While Downloading:

- Follow the instructions to proceed with the download.
- Close all Microsoft applications.
- EndNote will not download if applications are open.

IMPORTANT!!!

If you are a <u>Resident, Fellow or Observer,</u>
 you will not be able to download from UMIT.

 Contact UMIT directly by emailing software@miami.edu for access to the software.